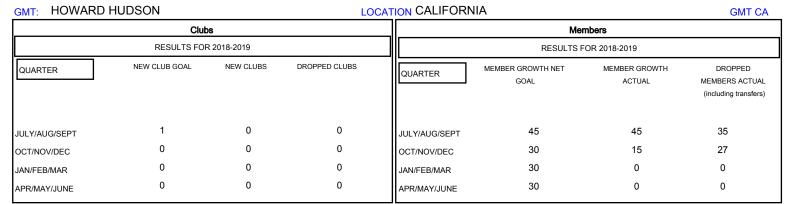
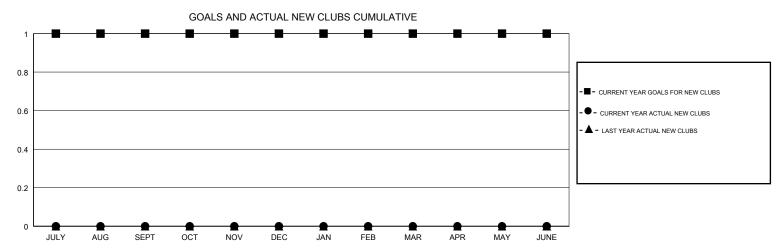


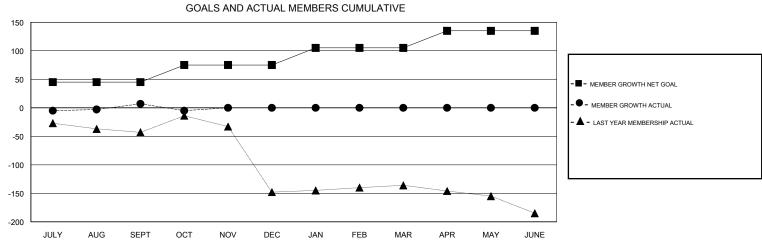
## MONTHLY MEMBERSHIP PROGRESS REPORT

## District 4 C4

Results as of: 10/31/2018







DROPPED CLUBS: 0  DROPPED MEMBERS		21 CLUBS OF 54 ADDED 1 OR MORE NEW MEMBERS	GENDER DISTRIBUTION  MALE 892 (55.20%)  FEMALE 724 (44.80%)  Women Percentage Fiscal Year Goal: 48%	
DECEASED	4	CLICK HERE FOR CUMULATIVE  MEMBERSHIP DATA	TOTAL FAMILY UNIT MEMBERS	252
CLUB CANCELLED OTHER	0 58		FAMILY MEMBERS PAYING HALF	135
TOTAL	62		DUES	